


# OFFLINE SERIES GLOBAL STANDARD COOLER COOL-Line AP





# OIL-TO-AIR COOLING SYSTEMS PRODUCT INFORMATION

**AKG Offline Series**, based on AKG Cool-Line Series, is a standard line of products from the market leader in high performance aluminum. AKG is best known for its worldwide presence, German engineering and extremely reliable product quality on the one hand and competitive prices on the other hand.

All of AKG's solutions have been developed with state-of-the-art technology, produced in compliance with the highest quality standards and are comprehensively tested in the company's own research and test facility.

The AKG Offline series consist of diferent offline cooler models to be used for cooling, filtration or lubrication circuits at lowpressures in industrial or mobile applications.

# FEATURES OF THE AP-SERIES

- High-performance aluminum cooling assemblies complete with an aluminum cooler, fan, guard, and integrated pump/ motor and optional filter.
- The heat is transferred from the oil medium to ambient air.
- Ideal for systems with varying flow rates or pressure spikes in return lines. Applications include cooling gearboxes, lube oil, hydraulic presses, CNC machining and injection molding presses.
- Suitable for ISO VG32 ISO VG 320 and water glycol.
- Integrated cooling system with pump flows that range from 11.3 gpm - 18.7 gpm.

## **BENEFITS**

- Highly flexible, ready to mount for offline cooling package.
- Requires minimal space and ready to be installed.
- Compact and robust design, field-tested in rugged real life conditions.
- Best heat transfer results per given cooler size due to comprehensive research and development.
- · All parts stocked for quick ship.

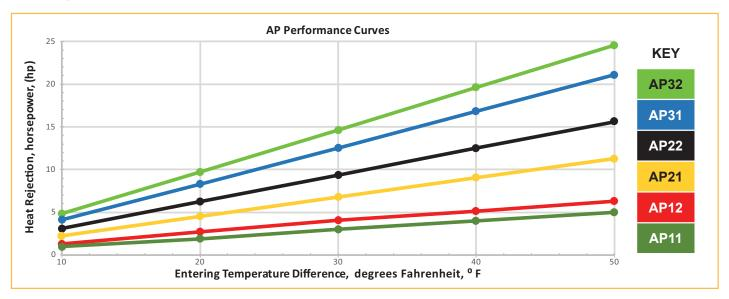
# **MATERIALS**

- Cooler Core: Brazed Aluminum Bar and Plate
- · Fan Guard, Shroud and Mounting: Steel
- · Fan Blade: Aluminum Hub, Plastic Blades
- Motor: NEMA TENV





# PERFORMANCE DATA



Model	Displacement cu.in. (CC)	Flow gpm		
AP11	1.46 (24)	11.3		
AP12	2.50 (41)	18.7		
AP21	1.46 (24)	11.3		
AP22	2.50 (41)	18.7		
AP31	1.46 (24)	11.3		
AP32	2.50 (41)	18.7		

# **SELECTION PROCEEDURE**

- STEP 1 Determine heat load. In most cases you can use 1/3 of the input horsepower of input HP.
- STEP 2 Determine Entering Temperature Difference (ETD)

  ETD = Entering oil temperature (°F) Entering ambient air
  temperature (°F). The entering oil temperature is generally the
  maximum desired systems oil temperature.
- **STEP3** Select Model From Curve.

Listed performance curves are based on ISO VG 32 oil @ 85-PSI.

# **TECHNICAL DATA**

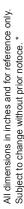
## **Pump/Fan Motor Data**

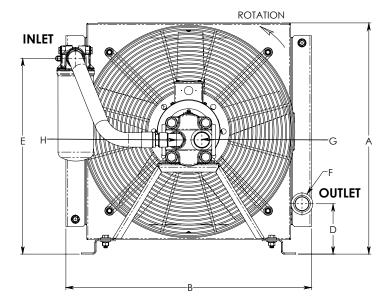
Model Number	Displacement cu.in. (CC)	GPM Flow	Operating Pressure PSI (Bar)	Motor Hp	RPM	Motor voltage 60/50 Hz	HZ	Full Load Amps 208- 230/460	Approx. Sound Pressure SPL d(B)A @ 1-Meter	Volume (Gallons)	at nominal speed
AP11	1.46 (24)	11.3	50 (3.4) 2.0	2.0	1725	208- 230/460	60	8.8-8.6/ 4.3	68	0.27	All data based
AP12	2.5 (41)	18.7	30 (3.4)	2.0	1425	190/380	50				All data
AP21	1.46 (24)	11.3	50 (3.4)	2.0	1725	208- 230/460	60	8.8-8.6/	69	0.45	
AP22	2.5 (41)	18.7	50 (5.4)	3.0	1425	190/380	50	4.3	75	0.45	
AP31	1.46 (24)	11.3	50 (3.4)	3.0	1725	208- 230/460	60	8.8-8.6/	78	0.63	
AP32	2.5 (41)	18.7		5.0	1425	190/380	50	4.3	10	0.03	

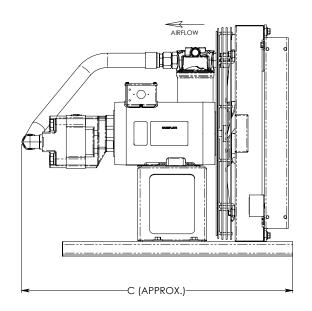


# **DIMENSIONS & WEIGHT**

Model Number	Α	В	C (Aprox.)	D	Е	F	G	Н	Weight (lb)
AP11/AP12	15.9	9 15.8	27	4.9	12.6	#16 SAE 1 5/16-12	#20 SAE 1 5/8-12 UN-2B	#16 SAE 1 5/16-12 UN-2B	145
APTI/APT2			21			UN-2B			149
AP21/AP22	19.6 2	6 21.6	28	5.3	15.9	#20 SAE 1 5/8-12	#20 SAE 1 5/8-12	#16 SAE 1 5/16-12	178
AFZ I/AFZZ			20			UN-2B	UN-2B	UN-2B	183
AP31/AP31	24.1	24.1 25.6	25.6 28.3	5.2	20.4	#20 SAE 1 5/8-12	#20 SAE 1 5/8-12 UN-2B	#16 SAE 1 5/16-12 UN-2B	214
						UN-2B			219







# **FILTER & PUMP SPECIFICATIONS**

## **Filter Housing Materials**

- · Head die cast aluminum
- Maximum working pressure: 500 psi
- Flow Rating: 35 gpm
- · By-Pass Rating: 500 psi
- Connections inlet / outlet: #20 SAE / #16 outlet
- · Seal: Buna N
- Filter rating: 150 psid

## **Pump**

- Pump maximum pressure: 2,500 psi
- Viscocity range: Water Glycol 50/50 mixture
   Oil ISO-VG32 ISO VG 320
- Pump maximum speed: 2,400 rpm
   Minimum speed: 600 rpm
- Displacement: 24cc & 41cc
- Left hand rotation ONLY
- Maximum fluid temperature: 170°F (76°C)
- SAE A mount 2 bolt with SAE B shaft
- · Suction: Flooded line not to exceed 20 psi

MADE IN THE U.S.A.



# **CARE INFORMATION**

## **CORE ASSEMBLY/MOTOR**

- AP coolers are designed for maximum oil pressure of 377-psi (25 Bar) and a maximum oil temperature of 250°F (121°C) without filter.
- · The fan should not be cycled on/off.
- A source of unhindered fresh ambient air flow is needed for proper performance.
- All piping must be supported to prevent strain on cooler. Where excessive vibration may occur, flexible connectors are recommended.
- Installation should be completed by a certified electrician complying with all area codes.
- Be sure to provide proper fusing to prevent motor burn out.

## **MAINTENANCE**

MODEL SIZE:

- In operation with heavy soiling, regular cleaning must be carried out. Be sure to disconnect the power supply and follow designated lock out procedures prior to service. Inspect for corrosion and clogged heat transfer surface.
- External cleaning can be done by either washing the core with a mild cleaner (compatible with aluminum) or compressed air. A power sprayer works well, the direction of stream shall be parallel to fins in order not to damage.
- Motor lubrication of motors 5-hp and below have sealed bearings and do not require lubrication.

**PUMP CODE:** 

#### **FILTER**

- Make sure that operating fluid is compatible with filter body, cartridge and seals.
- Spare parts installed must be in compliance of the design specifications provided in the operation manual.
- After opening the filter to change an element, check the conditions of the seals; replace if necessary.
- Recommend replace filter approximately every 3-months.

## **CHANGING THE FILTER**

- Depressurize the system.
- Collect all oil and cartridge in proper container for disposal.
- Lubricate the filter element seal, insert the filter element into the filter housing and then insert the cartridge into the head spigot.
- Screw housing onto the head using proper tool.
   Do not apply excessive tightening torque.
- Start the machine to check for leaks.

## **PUMPS**

**FILTER CODE:** 

- Piping connected to the pump MUST be independently supported to prevent strains on pump housings. Allow for expansion and contractions from pressure and temperature changes.
- Do not operate pump without liquid to avoid cavitation.
- Pump life is related to liquid cleanliness. Filters and suction strainers are to be installed to prevent contaminants into the pump.
- Operate only liquids approved for use with these pumps.

# ORDERING INFORMATION

	_							
MODEL SIZE:		<b>AP</b> = Selected (AP11, AP12, AP21, AP22, AP31, AP32)						
PUMP:		P = Includes Pump X = No Pump						
FILTER:		<ul> <li>F = Filter Head, Spin-On Filter, 9 Micron Media, 50 psi Bypass, Visual Indicator, Hoses &amp; Connectors</li> <li>X = No Filter, No Hosing &amp; No Connectors</li> </ul>						





AKG Thermal Systems, Inc. 809 Mattress Factory Road P.O. Box 189 Mebane, NC 27302-0189 USA

Tel: +1 919-563-48-71 Fax: +1 919-563-49-17 E-Mail: sales@akgts.com Website: www.akgts.com

# AKG – A STRONG GLOBALLY INTEGRATED GROUP OF COMPANIES

AKG is a globally leading supplier of highperformance coolers and heat exchangers as well as customized system solutions, which comply with the highest quality standards.

On a world-wide scale, 2,800 employees work at 12 manufacturing facilities located in Germany, France, United Kingdom, Latvia, the U.S.A., China and India. Together with a number of additional oversea sales companies they are on duty around the clock.

Your AKG-Partner

The longstanding and competent partnership with global OEM customers from 22 lines of business such as construction machinery, compressedair systems, agricultural and forestry machines, vehicle construction and many other fields of application give fresh and innovative impetus to the mobile and industrial standard type series.

AKG operates one of the world's largest research, development, measurement and validation centers for cooling solutions and customized applications.

For 100 years AKG's heat exchangers have stood for innovative solutions as well as highest engineering and manufacturing competence

© AKG 02/2019 (changes and errors expected)